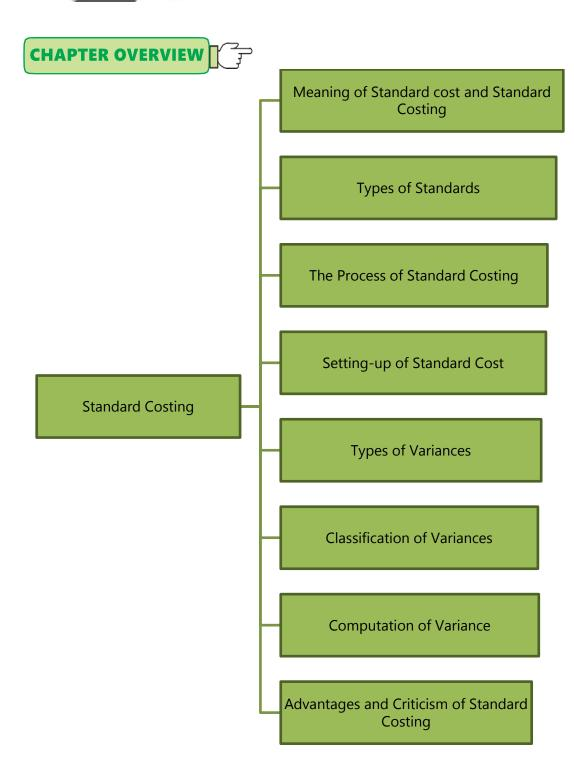




### **LEARNING OUTCOMES**

- Discuss the meaning of standard cost and variances.
- Differentiate between controllable and uncontrollable variances.
- Analyse and compute variances related to material, labour and overheads.



13.2

# (C) 13.1 INTRODUCTION

Cost control is one of the objectives of cost management. Management of an organisation setups predetermined cost to compare the actual cost with the predetermined cost. Predetermined costs are standard costs used for cost control and performance evaluation. Standard costing is a method of cost and management accounting which starts with setting of standards to reporting of variances to management for taking corrective actions. The Official Terminology of CIMA, London defines standard costing as "Control technique that reports variances by comparing actual costs to pre-set standards so facilitating action through management by exception."

In this chapter we will learn how standards are set for each cost component i.e. material, labour and overheads of a cost object.

#### 13.1.1 What is a Standard or Standard Cost?

Standard cost is defined in the CIMA Official Terminology as "'the planned unit cost of the product, component or service produced in a period. The standard cost may be determined on a number of bases. The main use of standard costs is in performance measurement, control, stock valuation and in the establishment of selling prices." From the above definition Standard costs can be said as

- Planned cost
- Determined on a base or number of bases.

#### 13.1.2 Why Standard Costing is Needed?

Standards or Standard costs are established to evaluate performance of a responsibility centre. Apart from performance evaluation and cost control, standard costs are also used to value inventory where actual figures are not reliably available and to determine selling prices particularly while preparing quotations.

Standard costing system is widely accepted as it serves different needs of an organisation. The standard costing is preferred for the following reasons:

- (a) **Prediction of future cost for decision making:** Standard costs are set after taking all present conditions and future possibilities into consideration. Hence, standard cost is future cost for the purpose of cost estimation and profitability from a proposed project/ order/ activity.
- (b) **Provide target to be achieved:** Standard costs are the target cost which

should not be crossed by the responsibility centres. Performance of a responsibility centre is continuously monitored and measured against the set standards. Any variance from the standard is noted and reported for appropriate action.

- (c) **Used in budgeting and performance evaluation:** Standard costs are used to set budgets and based on these budgets managerial performance is evaluated. This is of two benefits, one managers of a responsibility centre will not compromise with the quality to fulfill the budgeted quantity and second, variances can be traced with the responsible department or person.
- (d) **Interim profit measurement and inventory valuation:** Actual profit can only be known after the closure of the accounts. But an organisation may need to prepare profitability statement for interim periods for managerial reporting and decision making. To arrive at profit figure, standard costs are deducted from the revenue.

# (C) 13.2 TYPES OF STANDARDS

Types of standards are as below:

13.4

(i) Ideal Standards: These represent the level of performance attainable when prices for material and labour are most favourable, when the highest output is achieved with the best equipment and layout and when the maximum efficiency in utilisation of resources results in maximum output with minimum cost.

These types of standards are criticised on three grounds:

- (a) Since such standards would be unattainable, no one would take these seriously.
- (b) The variances disclosed would be variances from the ideal standards. These would not, therefore, indicate the extent to which they could have been reasonably and practically avoided.
- (c) There would be no logical method of disposing of these variances.

(ii) Normal Standards: These are standards that may be achieved under normal operating conditions. The normal activity has been defined as "the number of standard hours which will produce at normal efficiency sufficient good to meet the average sales demand over a term of years".

These standards are, however, difficult to set because they require a degree of forecasting. The variances thrown out under this system are deviations from

normal efficiency, normal sales volume, or normal production volume.

If the actual performance is found to be abnormal, large variances may result and necessitate revision of standards.

(iii) Basic or Bogey Standards: These standards are used only when they are likely to remain constant or unaltered over a long period. According to this standard, a base year is chosen for comparison purposes in the same way as statisticians use price indices. Since basic standards do not represent what should be attained in the present period, current standards should also be prepared if basic standards are used. Basic standards are, however, well suited to businesses having a small range of products and long production runs. Basic standards are set, on a long-term basis and are seldom revised. When basic standards are in use, variances are not calculated. Instead, the actual cost is expressed as a percentage of basic cost. The current cost is also similarly expressed and the two percentages are compared to find out how much the actual cost has deviated from the current standard. The percentages are next compared with those of the previous periods to establish the trend of actual and current standard from basic cost.

(iv) Current Standards: These standards reflect the management's anticipation of what actual costs will be for the current period. These are the costs which the business will incur if the anticipated prices are paid for the goods and services and the usage corresponds to that believed to be necessary to produce the planned output.

The variances arising from expected standards represent the degree of efficiency in usage of the factors of production, variation in prices paid for materials and services and difference in the volume of production.

### **(U**13.3 THE PROCESS OF STANDARD COSTING

The process of standard cost is as below:

(i) **Setting of Standards:** The first step is to set standards which are to be achieved, the process of standard setting is explained below.

(ii) Ascertainment of actual costs: Actual cost for each component of cost is ascertained. Actual costs are ascertained from books of account, material invoices, wage sheet, charge slip etc.

(iii) Comparison of actual cost with standard cost: Actual costs are compared with the standards costs and variances are determined.

(iv) Investigate the reasons for variances: Variances arises are investigated for

further action. Based on this, performance is evaluated and appropriate actions are taken.

(v) **Disposition of variances:** Variances arise are disposed-off by transferring it the relevant accounts (costing profit and loss account) as per the accounting method (plan) adopted.

# (C) 13.4 SETTING UP OF STANDARD COST

Standard cost is set on the basis of management's estimation. Cost is estimated on the basis of technical specification provided by the engineering department or other expert such as production engineer. Generally, while setting standards, consideration is given to historical data, current production plan and expected conditions of future. For the sake of detailed analysis and control standard cost is set for each element of cost i.e. material, labour, variable overheads and fixed overheads. Standard are also set for the sales quantity and sales value; this is generally known as budgeted sales.

Standards are set in both quantity (units or hours) and in cost (price or rate). It is thus measure in quantities, hours and value of the factors of production.

Standard costs are divided into three main cost components, such as

(a) Direct Material Cost

13.6

- (b) Direct Employee (Labour) Cost and
- (c) Overheads

Standards are set in both physical and monetary terms for each cost components. Details are as follows:

#### **13.4.1 Physical Standards**

**Physical standards refer to expression of standards in units or hours**. At this stage standard quantity and standard hours are determined for a particular product or service. The purpose of setting standards is to secure economies in scale of production and to set selling price for quotation purpose.

In manufacturing organisations, the task of setting physical standards is assigned to the industrial engineering department. While setting standards consideration is given to the

- Company's operating plan i.e. budgets
- Final output to be produced
- Material specification, in both quantity and quality provided by the

engineering department.

- Proportion of material to be used in case of multiple inputs.
- Method of production i.e. fully automated, semi-automated or manual.
- Skill set of workers and availability of workers.
- Working conditions and internal factors.
- External factors (such as Labour Law, Factories Act, Govt. policy etc.).

#### PROCEDURE OF SETTING MATERIAL QUANTITY STANDARDS

The following procedure is usually followed for setting material quantity standards.

- (a) Standardisation of products: At this phase, products to be produced are decided based on production plan and customer's order. Generally following questions are answered at this stage: (i) What to be produced? (ii) Which type to be produced and (iii) How much to be produced?
- (b) Product study: Product to be produced is analysed and studied for developments and production. Product study is carried out by the engineering department or product consultants. At this phase answers to the following questions are satisfied: (i) How can it be produced? (ii) What are the pre-requisites? (iii) Which type of materials to be used? (iv) How products can be accepted in the market? etc.
- (c) Preparation of specification list: After the product study a list of material is prepared. It specifies types (quality) and quantity of materials to be used, substitute of the materials, quantity and proportion of materials to be used, process to be followed, pre-requisites and condition required etc. While preparing specification list consideration to expected amount of wastage is given. It must be customised to adopt changes in the product.
- (d) **Test runs:** Sample or test runs under specified conditions are carried out and sample products are tested for the desired quality and quantity. Any deviation from the specification is noted down and specification list is updated.

#### **PROCEDURE OF SETTING LABOUR TIME STANDARDS**

The following are the steps involved in setting labour standards:

(a) Standardisation of product and product study is carried out as explained above.

#### 13.8

#### COST AND MANAGEMENT ACCOUNTING

- (b) Labour specification: Types of labour and labour time is specified. Labour time specification is based on past records and it takes into account normal wastage of time.
- (c) Standardisation of methods: Selection of proper machines to use proper sequence and method of operations.
- (d) Manufacturing layout: A plan of operation for each product listing the operations to be performed is prepared.
- (e) Time and motion study: It is conducted for selecting the best way of completing the job or motions to be performed by workers and the standard time which an average worker will take for each job. This also takes into account the learning efficiency and learning effect.
- (f) Training and trial: Workers are trained to do the work and time spent at the time of trial run is noted down.

#### **PROCEDURE OF SETTING OVERHEADS TIME/ QUANTITY STANDARDS**

Variable overhead time/ quantity is estimated based on specification made by the engineering departments. Variable overheads may either be based on direct material quantity or labour hour. Generally, it is based on labour time worked.

Fixed overhead time is based on budgeted production volume.

#### 13.4.1.1 Problems faced while setting physical standards

The problems involved while setting physical standards will vary from industry to industry and may be illustrated as under:

- (a) A situation may arise where the company is introducing the manufacture of a new line of product. In such case, it may be necessary to employ workers who have no experience in the job. This creates a problem of setting standard time because it is necessary to make adjustment for the inexperience of workers.
- (b) Changes in technology may necessitate installation of sophisticated machines. When such machines are installed, the precise estimation of output and standard of efficiency achievable will pose a problem until after a long time when the working conditions are settled. Thus, setting standards for these machines and estimating the standard costs will need considerable amount of work.
- (c) Often manufacturers prefer to product diversification to improve profitability. One of the most important problems that arise with the



proposed change in product is re-setting of production facilities. For example, when an old copper part is to be changed into one made of bronze to suit the new product, special care has to be taken to order new tools which in turn, pose the problem of setting up of standard time in respect of the new tools.

- (d) Standards of material specifications are established and if the materials are not available as per specifications, the standards may not be achievable.
- (e) Very often the cost accountant is confronted with the problem of choosing the type of standards to be adopted. For example, the industrial engineer has furnished the standard time for all direct labour operations as under:
  - 1. Standard time attainable by the best operations is 2 hours per unit of product including allowances for personal fatigue and delay.
  - 2. Attainable good performance for the average trained operator is 2.10 hours per unit of product.
  - 3. Average past performance is 2.60 hours per unit.

The problem is, should direct labour standard hour be based on maximum efficiency or attainable good performance or average past performance? If costs are to represent maximum efficiency, the unit cost used in selling price will relatively be low but a high debit variance may arise if the standard efficiency is not achieved.

If, however, the standard cost is based on attainable good performance, the variances may tend to be nil. If efficiency is to be gauged, maximum efficiency standard will reflect the off standard performance, thereby enabling the departmental head to exercise control.

Similar problems as those mentioned above, may also arise in setting of waste standards. For example, the question may arise as to whether only absolutely unavoidable wastage should be provided or the past average level of wastage may be provided. This will again have different impact on the standard cost of production.

#### **13.4.2 Price or Rate Standards**

Broadly, the price or rate standards can be set on either of the following bases:

(a) Actual average or mean price expected to prevail during the coming

13.10

period, say one year; or

(b) Normal prices expected to prevail during a cycle of seasons which may be of a number of years.

#### **PROCEDURES OF SETTING MATERIAL PRICE STANDARDS**

Material prices are not altogether within the control of the manufacturer; but the purchasing department, on being apprised of production quantities required, should be able, from its knowledge of current market conditions and trends, to state with reasonable accuracy price for the constituent items. The standards for prices of materials should be based on the following factors, if price fluctuations are small and are not serious.

- (a) Stock of materials on hand and the prices at which they are held;
- (b) The prices at which orders for future deliveries of materials (agreement entered into) have already been placed,
- (c) Minimum support price fixed by the appropriate authority and
- (d) Anticipated fluctuation in price levels

In case there are unsystematic fluctuations in the market price, it may be difficult to determine standard costs of materials; fluctuations in the market price may be of different sorts; prices may be different from month to month, from one season to another or from one year to another. There may be a secular trend which, on the whole, is pushing price upwards or downwards. The nature of difficulties encountered in fixing standard costs of materials will naturally be different in each case. In addition, the purchasing policy of the company and the objective to be achieved (from cost accounting) will make a difference.

The difficulty in determining the standard cost of material in such a situation can be resolved as follows:

- (a) In case prices fluctuate from month to month, the average of prices of a year corrected for the known secular changes and any other expected change can very well serve as the standard price for the next year.
- (b) If the fluctuations are seasonal, but the whole year's requirements are purchased at one time, the weighted average of the likely prices to be paid should be treated as the standard price. But, if buying is also spread over the whole year, the weighted average of the prices for the whole year should be the standard price.

(c) If prices fluctuate from one year to another, a careful estimate of the price likely to prevail next year, based on a statistical study, should be adopted as the standard price.

#### PROCEDURES OF SETTING WAGE RATE STANDARD

The type of labour required for performing a specific job would be the most important factor for deciding the rate of wage to be paid to workers. Standard wage rate for skilled and unskilled workers are set based on the following basis:

- > Time taken by the workers to complete a unit of production.
- Time or piece rate prevailing in the industry. It can be known from the peers.
- Wage agreement entered into between the management and workers' union.
- Law prevailing in the area of operation, law like Payment of minimum wages Act, Payment of bonus Act etc.

#### **PROCEDURES OF SETTING OVERHEAD EXPENSE STANDARDS**

In computing the overhead expense standards, consideration should be given to the level of output and the budgeted expenses. A budgeted output is fixed considering practical manufacturing capacity and anticipated sales demand. Expenditures can be budgeted under different heads for the level of output chosen. These expenditures are classified as fixed and variable. Thus, the overhead expense standards are set by computing the optimum level of output for a production departments followed by budgets for fixed and variable overheads. If production is seasonal or it fluctuates during the year, a flexible budget may be prepared to facilitate comparison between the set target and actual expenditure for the period.

# **(C)** 13.5 TYPES OF VARIANCES

**Controllable and un-controllable variances:** For effective cost control it is necessary to investigate into the reasons for cost variances and to take corrective actions. For this purpose variances are classified as controllable and uncontrollable variances. **Controllable variances are those which can be controlled under the normal operating conditions** if a responsibility centre

takes preventive measures and acts prudently. **Uncontrollable variances are those which occurs due to conditions which are beyond the control** of a responsibility centre and cannot be controlled even though all preventive measures are in place. Responsibility centres are answerable for all adverse variances which could have been controlled. Controllability is a subjective matter and varies from situation to situation. If the uncontrollable variances are of significant nature and are persistent, the standard may need revision.

13.12

**Favourable and Adverse variance: Favourable variances are those which are profitable for the company and adverse variances are those which causes loss to the company.** While computing cost variances favourable variance means actual cost is less than standard cost. On the other hand, adverse variance means actual cost is exceeding standard cost. The situation will be reversed for sales variance. Favourable variances mean actual is more than budgeted and adverse when actual is less than budgeted. Favourable variance in short denoted by capital 'F' and adverse variances by capital 'A'.

Students may note that signs of favourable and adverse variance may or may not match exactly with mathematical signs i.e. (+) or (-).

### **(b)** 13.6 CLASSIFICATION OF VARIANCES

Variances are broadly classified into two parts namely Revenue variance and Cost variance. At Revenue side variances is calculated by comparing actual sales from budgeted (standard) sales. On the other hand, Cost side reflects variances in cost components. Cost variance classification is shown below with the help of a structured diagram.

13.13

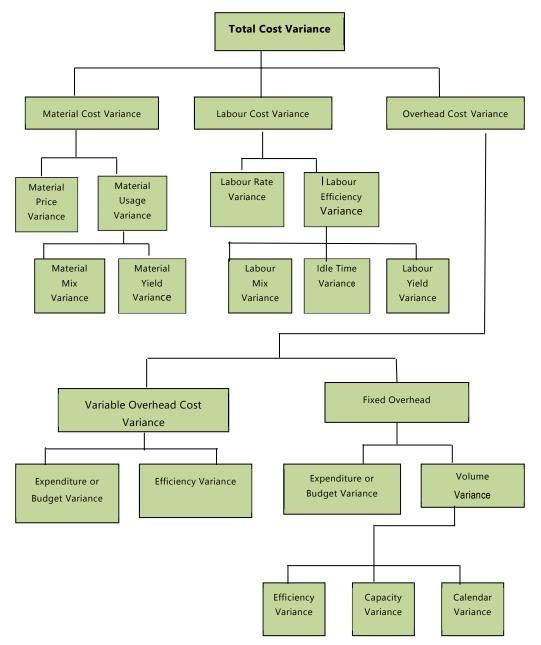


Fig 13.1. Classification of Variances

# **(b)** 13.7 COMPUTATION OF VARIANCES

As discussed earlier variances are classified into two parts. Here we will start from cost side and discuss all cost components one by one with the help of appropriate example and illustrations.

#### **13.7.1 Material Cost Variance**

13.14

Material cost variance is the **difference between standard cost of materials used and the actual cost of materials**. Mathematically it is written as.

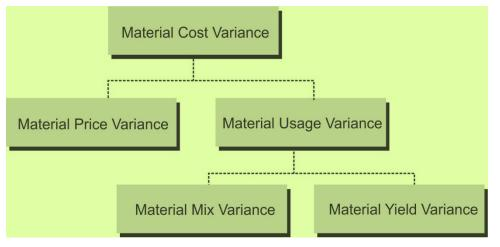
> Material Cost Variance = [Standard Cost – Actual Cost] Or

'

[(Std. Quantity × Std. Price) – (Actual Quantity × Actual Price)]

(The difference between the <u>Standard Material Cost</u> of the actual production *volume* and the <u>Actual Cost of Material</u>)

**Reasons for variance:** Material cost variance arises mainly because of either difference in material price from the standard price or difference in material consumption from standard consumption or both the reasons. Analysis of material cost variance is done dividing it into two parts namely Material Price variance and Material Usage variance.



#### (A) Material Price Variance

It measures variance arises in the material cost due to **difference in actual material purchase price from standard material price**. Mathematically it is

13.15

written as:

Material Price Variance = [Standard Cost of Actual Quantity\* – Actual Cost]OrActual Quantity (AQ) × {Std. Price (SP) – Actual Price(A)}Or[(SP × AQ) – (AP × AQ)](The difference between the Standard Price and Actual Price for the Actual Quantity Purchased)

\*Here actual quantity means actual quantity of material <u>purchased</u>. If in the question material purchase is not given, it is taken as equal to material consumed.

**Explanation:** Material price variance can also be calculated taking material used as actual quantity instead of material purchased. This method is also correct but does not serve the purpose of variance computation. Material price variance may arise from variety of reasons out of which some may be controllable and some may be beyond the control of the purchase department. If price variance arises due to inefficiency of purchase department or any other reason within the control of the company, then it is very important to report variance as early as possible and this can be done by taking purchase quantity as actual quantity for price variance computation.

**Responsibility for Material Price Variance:** Generally, purchase department purchases materials from the market. Purchase department is expected to perform its function very prudently so that company never suffers loss due to its inefficiency. Purchase department is held responsible for adverse price variance arises due to the factors controllable by the department.

#### (B) Material Usage Variance

**It measures variance in material cost due to usage**/ consumption of materials. It is computed as below:

Material Usage Variance = [Standard Cost of Standard Quantity for Actual Production – Standard Cost of Actual Quantity\*] Or Std. Price (SP)× { Std. Quantity (SQ) - Actual Quantity (AQ) }

Or

 $[(SQ \times SP) - (AQ \times SP)]$ 

(The difference between the <u>Standard Quantity</u> *specified for actual production* and the <u>Actual Quantity</u> *used*, at <u>Standard Price</u>)

\*Here actual quantity means actual quantity of material used.

**Responsibility for material usage variance:** Material usage is the responsibility of production department and it is held responsible for adverse usage variance.

**Reasons for variance:** Actual material consumption may differ from the standard quantity either due to difference in proportion used from standard proportion or due to difference in actual yield from standard yield.

Material usage variance is divided into two parts (a) Material usage mix variance and (b) Material yield variance.

#### (a) Material Mix Variance

Variance in material consumption may arise due to **difference in proportion actually used from the standard mix/ proportion**. It only arises when two or more inputs are used to produce a product. Mathematically,

 Material Mix Variance = [Standard Cost of Actual Quantity in Standard

 Proportion – Standard Cost of Actual Quantity]

 Or

 Std. Price (SP) × {Revised Std. Quantity (RSQ) – Actual Quantity (AQ)}

 Or

 [(RSQ × SP) – (AQ × SP)]

 (The difference between the Actual Quantity in standard proportion and Actual Quantity in actual proportion, at Standard Price)

#### (b) Material Yield Variance (Material Sub-usage Variance)

Variance in material consumption which arises due to yield or productivity of the inputs. It may arise due to use of sub- standard quality of materials, inefficiency of workers or due to wrong processing.

**Material Yield Variance** = [Standard Cost of Standard Quantity for Actual Proportion – Standard Cost of Actual Quantity]

Or



Std. Price (SP) × {Std. Quantity (SQ) – Revised Standard Quantity (RSQ)}

Or

 $[(SQ \times SP) - (RSQ \times SP)]$ 

(The difference between the <u>Standard Quantity</u> specified for actual production and <u>Actual Quantity</u> in standard proportion, at <u>Standard Purchase</u> <u>Price</u>)

Verification of the formulae:

Material Cost Variance = Material Usage Variance + Material Price Variance\*

Or, Material Cost Variance = (Material Mix Variance + Material Revised usage Variance) + Material price variance

\*If material purchased quantity and material consumed quantity is same

#### Meaning of the terms used in the formulae:

Term	Meaning
Standard Quantity (SQ)	Quantity of <u>inputs</u> to be used to produce actual <u>output.</u>
Actual Quantity (AQ)	Quantity of <u>inputs</u> actually used to produce actual <u>output</u> .
Revised Standard Quantity (RSQ)	If <u>Actual total quantity</u> of <u>inputs</u> were used in standard proportion.

**ILLUSTRATION 1** 

The standard and actual figures of product 'Z' are as under:

	Standard	Actual
Material quantity	50 units	45 units
Material price per unit	₹1.00	₹0.80

CALCULATE material cost variances.

#### **SOLUTION**

The variances may be calculated as under:

(a)	Standard cost	=	Std. Qty × Std. price = 50 units × ₹ 1.00 = ₹50	
-----	---------------	---	---	--

(b) Actual cost = Actual qty. × Actual price = 45 units × ₹ 0.80 = ₹ 36

### Variances:

13.18

(i)	Price variance	=	Actual qty (Std. price – Actual price)
		=	45 units (₹ 1.00 – ₹ 0.80) = ₹ 9 (F)
(ii)	Usage variance	=	Std. price (Std. qty – Actual qty.)
=	₹ 1 (50 units – 45 units) =		₹ 5 (F)
(iii)	Material cost variance	=	Standard cost – Actual cost
	(Total variance)	=	₹ 50 - ₹ 36 = ₹ 14 (F)

#### **ILLUSTRATION 2**

NXE Manufacturing Concern furnishes the following information:

Standard:	Material for 70 kg finished products	100 kg.
	Price of material	₹ 1 per kg.
Actual:	Output	2,10,000 kg.
	Material used	2,80,000 kg.
	Cost of Materials	₹ 2,52,000

CALCULATE: (a) Material usage variance, (b) Material price variance, (c) Material cost variance.

#### **SOLUTION**

100 kg 70 kg Standard Quantity of input for actual output (SQ) = 2,10,000 kg × = 3, 00,000 kg. Actual Price (AP) = (₹2,52,000 ÷ 2, 80,000 kg) = ₹ 0.90 per kg. (a) Material Usage Variance = (SQ - AQ)  $\times$  SP  $= (3,00,000 - 2,80,000) \times 1$ = ₹ 20,000 (F) (b) Material Price Variance = (SP - AP)  $\times$  AQ = (1 – 0.90) × 2,80,000 = ₹ 28, 000 (F) (c) Material Cost Variance = (SQ × SP) - (AQ × AP)  $= (3, 00,000 \times 1) - (2, 80,000 \times 0.90)$ = ₹ 48, 000 (F)



Check

= MPV + MUV

₹ 48, 000 (F) = ₹ 28, 000 (F) + ₹20, 000 (F)

#### **ILLUSTRATION 3:**

The standard cost of a chemical mixture is as follows:

40% material A at ₹20 per kg.

60% material B at ₹30 per kg.

A standard loss of 10% of input is expected in production. The cost records for a period showed the following usage:

90 kg material A at a cost of ₹18 per kg.

MCV

110 kg material B at a cost of ₹34 per kg.

The quantity produced was 182 kg. of good product.

CALCULATE all material variances.

#### **SOLUTION**

Material	Standard for 180 kg. output			Actua	al for 182	kg. output
	Qty.	Rate	Amount	Qty	Rate	Amount
	Kg.	(₹)	(₹)	Kg.	(₹)	(₹)
А	80	20	1,600	90	18	1,620
В	<u>120</u>	30	<u>3,600</u>	<u>110</u>	34	<u>3,740</u>
Total	200		5,200	200		5,360
Less: Loss	20	-	-	18	_	_
	180		5,200	182		5,360

#### **Basic Calculation**

Std. cost of actual output = ₹5,200 ×  $\frac{182}{180}$  = ₹ 5, 257.78

Calculation of Variances

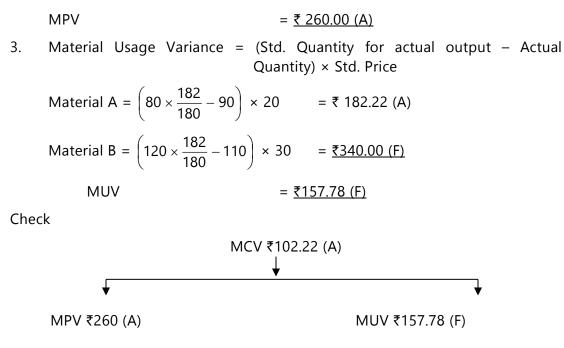
1. Material Cost Variance = (Std. cost of actual output – Actual cost)

= (5,227.78 - 5,360) = ₹ 102.22 (A)

2. Material Price Variance =  $(SP - AP) \times AQ$ Material A =  $(20 - 18) \times 90 = ₹ 180.00$  (F)

Material B = (30 – 34)) × 110 = ₹ 440.00 (A)

#### © The Institute of Chartered Accountants of India



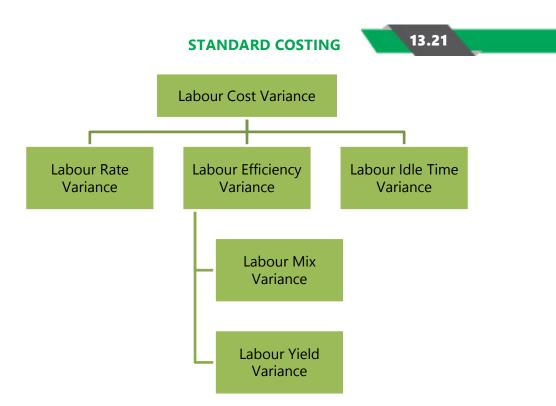
#### 13.7.2 Labour Cost Variance

13.20

Amount paid to employees for their labour is generally known as employee or labour cost. In this chapter labour cost is used to denote employees cost. Labour (employee) cost variance is **the difference between actual labour cost and standard cost.** Mathematically it can be written as:

\* Actual hours paid.

**Reasons for variance:** Difference in labour cost arises either due to difference in the actual labour rate from the standard rate or difference in numbers of hours worked from standard hours. Labour cost variance can be divided into three parts namely (i) Labour Rate Variance (ii) Labour Efficiency Variance and (iii) Labour Idle time Variance.



#### (A) Labour Rate Variance:

Labour rate variance arises due to **difference in actual rate paid from standard rate**. It is very similar to material price variance. It is calculated as below:

\* Actual hours paid.

**Responsibility for labour rate variance**: Generally labour rates are influenced by the external factors which are beyond the control of the organisation. However personnel manager is responsible for labour rate negotiation.

#### (B) Labour Efficiency Variance:

Labour efficiency variance arises due to deviation in the working hours from the standard working hours.

#### 13.22

Labour Efficiency Variance =

[Standard Cost of Standard Time for Actual Production – Standard Cost of Actual Time]

Or

Std. Rate (SR) × {Std. Hours (SH) – Actual Hours (AH\*)}

Or

 $[(SH \times SR) - (AH^{\#} \times SR)]$ 

(The difference between the <u>Standard Hours</u> specified for actual production and <u>Actual Hours</u> worked at <u>Standard Rate</u>).

# Actual Hours worked

**Responsibility for labour efficiency variance:** Efficiency variance may arise due to ability of the workers, inappropriate team of workers, inefficiency of production manager or foreman etc. However, production manager or foreman can be held responsible for the adverse variance which otherwise can be controlled.

Labour efficiency variance is further divided into the following variances:

- (a) Labour Mix Variance or Gang variance
- (b) Labour Yield Variance (or Labour Revised-efficiency Variance)
- (a) Labour Mix Variance:

Labour efficiency variance which arises due to change in the mix or combination of different skill set i.e. number of skilled workers, semi-skilled workers and un-skilled workers. Mathematically,

Labour Mix Variance Or Gang Variance =

[Standard Cost of Actual Time *Worked* in Standard Proportion – Standard Cost of Actual Time *Worked*]

Or

Std. Rate (SR) × {Revised Std. Hours (RSH) – Actual Hours<sub>Worked</sub>(AH)}

Or

$$[(RSH \times SR) - (AH^{\#} \times SR)]$$

(The difference between the <u>Actual Hours</u> worked in standard proportion and <u>Actual Hours</u> worked in actual proportion, at <u>Standard Rate</u>).

# Actual Hours worked



#### (b) Labour Yield Variance:

Labour efficiency variance which arises due to productivity of workers.

Labour Yield Variance Or Sub-Efficiency Variance =

[Standard Cost of Standard Time for Actual Production – Standard Cost of Actual Time *Worked* in Standard Proportion]

Or

Std. Rate (SR) × {Std. Hours (SH) – Revised Std. Hours (RSH)}

Or

 $[(SH \times SR) - (RSH \times SR)]$ 

(The difference between the <u>Standard Hours</u> specified for actual production and <u>Actual Hours</u> worked in standard proportion, at <u>Standard Rate</u>).

#### (C) Idle Time Variance:

It is calculated for the idle hours. It is difference between paid and worked hours. It is calculated as below:

Labour Idle Time Variance = [Standard Rate per Hour × Actual Idle Hours] Or Std. Rate (SR) {Actual Hours<sub>Paid</sub> – Actual Hours<sub>Worked</sub>} Or [(AH<sup>\*</sup> × SR) – (AH<sup>#</sup> × SR)] (The difference between the <u>Actual Hours</u> paid and <u>Actual Hours</u> worked at Standard Rate)

\* Actual hours paid; # Actual Hours worked

#### Verification of formulae:

Labour Cost Variance = Labour Rate Variance + Labour Efficiency Variance (if hours paid and hours worked is same)

OR

Labour Cost Variance = Labour Rate Variance + Idle Time Variance + Labour Efficiency Variance

OR

Labour Efficiency Variance = Labour Mix Variance + Labour Yield Variance

ILLUSTRATION 4:				
The standard and actual figures of a firm are as under				
Standard time for the job1,000 hoursStandard rate per hour₹50Actual time taken900 hours				
Actual wages paid CALCULATE the variances.	₹36,000			
SOLUTION				
(a) Std. labour cost	(₹)			
(1,000 hours × ₹50)	50,000			
(b) Actual wages paid	36,000			
(c) Actual rate per hour: ₹	36,000/900 hours = ₹40			
Variances				
(i) Labour Rate variance	= Actual time (Std. rate – Actual rate)			
	= 900 hours (₹50 – ₹40) = ₹9,000 (F)			
(ii) Efficiency variance	= Std. rate per hr. (Std. time – Actual time)			
	= ₹50 (1,000 hrs. – 900 hrs.) = ₹5,000 (F)			
(iii) Total labour cost varian	ce = Std. labour cost – Actual labour cost			
	= {(₹50 × 1,000 hours) – ₹36,000}			
	= (₹50,000 – ₹36,000) = ₹14,000 (F)			

#### **ILLUSTRATION 5**

The standard labour employment and the actual labour engaged in a week for a job are as under:

	Skilled workers	Semi-skilled workers	Unskilled workers
Standard no. of workers in the gang	32	12	6
Actual no. of workers employed	28	18	4
Standard wage rate per hour	3	2	1
Actual wage rate per hour	4	3	2

During the 40 hours working week, the gang produced 1,800 standard labour hours of work. CALCULATE :

- (a) Labour Cost Variance (b) Labour Rate Variance
  - Labour Efficiency Variance (d) Labour Mix Variance
- (e) Labour Yield Variance

#### **SOLUTION**

(C)

#### Workings:

1. Standard hours (SH) for actual hours produced are calculated as below:

Skilled = 
$$\frac{1,800}{2,000} \times 1,280 = 1,152$$
 hrs.  
Semi-skilled =  $\frac{1,800}{2,000} \times 480 = 432$  hrs.  
Unskilled =  $\frac{1,800}{2,000} \times 240 = 215$  hrs.

2. Actual hours (AH) paid are calculated as below:

Category	No. of Worker	Hours in a week	Total Hours
Skilled	28	40	1,120
Semi-skilled	18	40	720
Unskilled	4	40	160
			2,000

3. For 40 hours week total Revised standard hours (RSH) will be calculated as below:

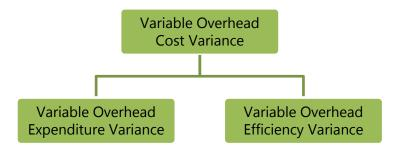
Category	No. of Worker	Hours in a week	Total Hours
Skilled	32	40	1,280
Semi-skilled	12	40	480
Unskilled	6	40	240
			2,000

### 13.26

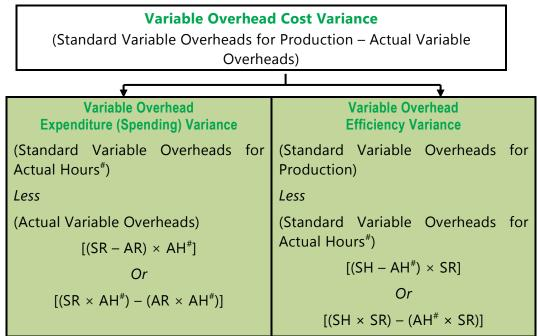
	Calculations				
	tegory vorkers	SH × SR	AH × SR	AH × AR	RSH × SR
Skille	ed	1,152 × 3 = 3,456	1,120 × 3 = 3,360	1,120 × 4 = 4,480	1,280 × 3 = 3,840
	i-skilled		720 × 2 = 1,440		
	cilled	216 × 1 = 216			
Tota (i)		₹ 4,536 r Cost Variance	= Std. Cost for hou	₹ 6,960 urs worked – Actu	
(.)	20000		$\times$ SR) – (AH $\times$ AR)		
		= ₹4,5	536 – 6,960 = ₹2,42	4 (A)	
(ii)	Labou	r Rate Variance	= AH (SR – AR) or	(AH × SR) – (AH	× AR)
	Skilled	d = 3,36	60 – 4,480   = ₹1,12	0 (A)	
	Semi-	skilled = 1,44	40 - 2,160 = ₹720	(A)	
	Unskil	led = 160 - 320	) = <u>₹160</u>	<u>(A)</u> 2,000 (A	4)
(iii)	Labou	ır Efficiency Varia	nce = SR (SH $-$ A	H) or (SR $\times$ SH) –	(SR × AH)
	Skilled	d = 3,45	56 – 3,360   = ₹96 (	F)	
	Semi-	skilled = 864	– 1,440 =	₹576 (A)	
	Unskil	led = 216 - 160	) = <u>₹56 (</u>	<u>F)</u> ₹424 (A	.)
(iv)	Labou	r Mix Variance	= SR (RSH – AH) oi	r (SR × RSH) – (SR	ι× AH)
	Skilled	d = 3,84	40 - 3,360 = ₹480	(F)	
	Semi-	skilled = 960	= 1,440 =	₹480 (A)	
	Unskil	led = 240 - 160	) = <u>₹ 80</u>	<u>(F)</u> ₹80 (F)	
(v)	Labou	r Yield Variance	= SR (SH – RSH) or	$(SR \times SH - SR \times$	RSH)
	Skilled	= 3,45	56 - 3,840 = ₹384	(A)	
	Semi-	skilled = 864	- 960 =	₹96 (A)	
	Unskil	led = 216 - 240	) = ₹24	( <u>A)</u> ₹504 (A	.)
Che	ck				
(i)	LCV	= LRV	+ LEV		
	₹2,424	4 (A) = ₹2,000 (A	.) + ₹424 (A)		
(ii)	LEV	= LM'	V + LYV		
	₹424 (	(A) = ₹80 (F) +	₹504 (A)		

#### Calculations

#### 13.7.3 Variable Overheads Cost Variance



Variable overheads consist of expenses other than direct material and direct labour which vary with the level of production. If variable overhead consist of indirect materials, then in this case it varies with the direct material used. On the other hand, if variable overhead is depending on number of hours worked then in this case it will vary with labour hour or machine hours. If nothing is mentioned specifically then we take labour hour as basis. Variable overhead cost variance calculation is similar to labour cost variance. Variable overhead cost variance is divided into two parts (i) Variable Overhead Expenditure Variance and (ii) Variable Overhead Efficiency Variance.



<sup>#</sup> Actual Hours (Worked)

#### Meaning of the terms used in the formulae:

Term	Meaning
Standard Hours (SH)	Hours required producing actual output.
Actual Hours (AH)	Actual Hours taken to produce actual output.
Revised Standard Hours (RSH)	If actual labour hours worked were worked by standard mix (combination) of labour.
Actual Yield (AY)	Actual Hours worked
Standard Yield (SY)	Actual hours if labour worked in standard ratio
Standard Labour Cost (SLC)	Standard labour cost for actual output

#### **ILLUSTRATION 6**

From the following information of G Ltd., CALCULATE (i) Variable Overhead Cost Variance; (ii) Variable Overhead Expenditure Variance and (iii) Variable Overhead Efficiency Variance:

Budgeted production	6,000 units
Budgeted variable overhead	₹1,20,000
Standard time for one unit of output	2 hours
Actual production	5,900 units
Actual overhead incurred	₹1,22,000
Actual hours worked	11,600 hours

**SOLUTION** 

Workings:

1. Standard cost per unit = 
$$\frac{₹1,20,000}{6,000 \text{ units}} = ₹20$$

2. Standard cost per hour =  $\frac{₹1,20,000}{6,000 \text{ units × 2 hours}} = ₹10$ 



(i) Variable Overhead Cost Variance:

= Std. Overhead for actual production – Actual overhead incurred

= ₹20 × 5,900 units - ₹1,22,000 = ₹4,000 (A)

(ii) Variable Overhead Expenditure Variance:

= Std. overhead for Actual hours – Actual Overhead

= ₹10 ×11,600 hours - ₹1,22,000 = ₹6,000 (A)

- (iii) Variable Overhead Efficiency Variance:
  - = Std. rate per hour × (Std. hours for actual production Actual hours)

= ₹10 (2 hours × 5,900 units – 11,600 hours) = ₹2,000 (F)

#### **13.7.4 Fixed Overhead Cost Variance**

The recovery of the fixed components of the estimated overheads depends upon capacity utilization.

In case a company produces less than the projected utilization it shall not be able to recover all the budgeted fixed overheads. This unrecovered portion is known as production volume variance.

The other variance is because of variations in actual spending when compared with both estimated fixed and estimated variable overheads. Such a variance is known as Overhead expenses variance.

The following detailed discussion shall help you have a clear understanding of these two variances.

(1) **Production Volume Variance:** The term fixed overheads implies that the element of cost does not vary directly in proportion to the output. In other words, fixed overheads do not change within a given range of activity.

However, the unit cost changes even though the fixed overheads are constant in total within the given range of output. So, higher the level of activity, the lower will be the unit cost or vice versa.

The management is, therefore, faced with a costing difficulty because it requires a representative rate for charging fixed overheads irrespective of changes in volume of output. For example, if the fixed overheads are ₹ 10,000 and the

output varies from 8,000 to 11,000 units, the cost per unit of output would be as under:

Fixed Overheads	Output in units	Cost per unit of output (₹)
10,000	8,000	1.25
10,000	9,000	1.11
10,000	10,000	1.00
10,000	11,000	0.91

We have, however, seen that in standard costing, a predetermined rate of overhead recovery is established for costing purposes. This involves the establishment of a predetermined capacity.

If we take, for example; 10,000 units as predetermine volume/capacity, the predetermined rate will be ₹1 per unit. If the factory produces only 8,000 units, there will be a loss due to under-recovery which can be explained in two-ways:

- (a) The actual cost will be ₹10,000 ÷ 8,000 units = ₹1.25 per unit whereas the absorbed cost is ₹1 per hour. Since the cost is more by ₹0.25 per unit, the total loss is 8,000 units × ₹ 0.25 or ₹ 2,000.
- (b) Since the factory has produced only 8,000 units, the amount of overheads recovered is 8,000 units × ₹1 or ₹ 8,000. Since fixed overheads are constant, the amount which should have been ideally incurred for the department is ₹10,000. Hence there is a difference of ₹2,000 between the overheads recovered and the overheads estimated. This variance is known as production volume variance.

This shows the cost of failure on the part of the factory to produce at the planned activity of 10,000 units. If the company produces 11,000 units, the variance will show the benefits of operating at a level above the budgeted activity. If, however, the factory has produced 10,000 units, there will be no production volume variance because the actual activity equals what was budgeted i.e. the production of 10,000 units.

(2) **Overhead Expenses Variance:** As discussed above, the Production Volume Variance analyses the unrecovered fixed overheads. Apart from this, there can be variations in the actual spending of both fixed and variable overheads when

compared to what was established as a standard. Such variations can be accounted for by analyzing an overhead expenses variance.

The analysis of overhead variances is different from that of material and labour variances. As overhead is the aggregate of indirect materials, indirect labour and indirect expenses, this variance is considered to be a difficult part of variance analysis. It is important to understand that overhead variance is nothing but under or over-absorption of overhead.

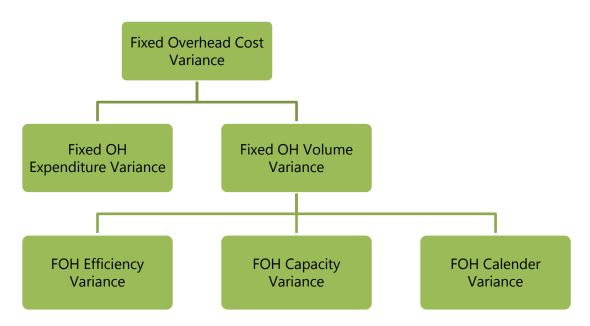
**Fixed Overhead Cost Variance:** Fixed overhead cost variance is the **difference between actual fixed overhead and absorbed fixed overhead**. Fixed overhead variance is divided into two parts (A) Fixed Overhead Expenditure Variance and (B) Fixed Overhead Volume Variance.

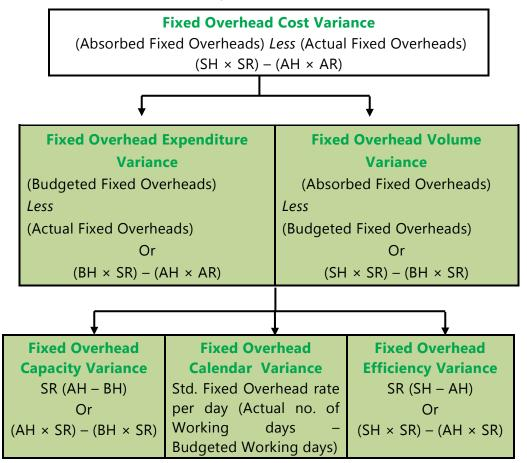
(A) Fixed Overhead Expenditure Variance: This is the difference between the actual fixed overhead incurred and budgeted fixed overhead.

**(B)** Fixed Overhead Volume Variance: Variance in fixed overhead which arise due to the volume of production is called fixed overhead volume variance.

Fixed overhead volume variance is further divided into the three variances:

- (a) Efficiency Variance (b) Capacity Variance and
- (c) Calendar Variance





Mathematically these can be written as follows:

(a) Fixed Overhead Efficiency Variance: This is the difference between fixed overhead absorbed and standard fixed overhead.

(b) Fixed Overhead Capacity Variance: This is the difference between standard fixed overhead and budgeted overhead.

(c) Fixed Overhead Calendar Variance: This variance arises due to difference in number of actual working days and the standard working days.

**Note:** When calendar variance is computed, there will be a modification in the capacity variance. In that case revised capacity variance will be calculated and the formula is:

**Revised Capacity Variance** = (Actual hours – Revised budgeted hours) × Std. fixed rate per hour

13.32

#### Verification of formulae:

F.O. Cost Variance = F.O. Expenditure Variance + F.O. Volume Variance

F.O. Volume Variance = Efficiency Variance + Capacity Variance + Calendar Variance

#### Basic terms used in the computation of overhead variance

Standard overhead rate (per hour) =  $\frac{Budgeted Overhead}{Budgeted hours}$ 

Or

Standard overhead rate (per unit) =  $\frac{Budgeted Overhead}{Budgeted output in units}$ 

Note: Separate overhead rates will be computed for fixed and variable overheads.

#### Basic calculations before the computation of overhead variances:

The following basic calculation should be made before computing variances.

- (i) When overhead rate per hour is used:
  - (a) Standard hours for actual output (SHAO)

SHAO = 
$$\frac{Budgeted Hours}{Budgeted Output} \times Actual Output$$

- (b) Absorbed (or Recovered) overhead = Std. hours for actual output × Std. overhead rate per hour
- (c) Standard overhead = Actual hours × Std. overhead rate per hour
- (d) Budgeted overhead = Budgeted hours × Std. overhead rate per hour
- (e) Actual overhead = Actual hours × Actual overhead rate per hour

(ii) When overhead rate per unit is used

(a) Standard output for actual hours (SOAH)

$$SOAH = \frac{Budgeted Output}{Budgeted Hours} \times Actual Hours$$

(b) Absorbed overhead = Actual output × Std. overhead rate per unit

(c) Standard overhead = Std. output for actual time × Std. overhead rate per unit

(d)	Budgeted overhead	= Budgeted output × Std. overhead rate per unit
(e)	Actual overhead	= Actual output × Actual overhead rate per unit
(f)	Overhead cost variance	= Absorbed overhead – Actual overhead
(g)	OCV	= (Std. hours for actual output × Std. overhead rate) – Actual overhead

#### **ILLUSTRATION 7**

13.34

The cost detail of J&G Ltd. for the month of September, 20X8 is as follows:

	Budgeted	Actual
Fixed overhead	₹15,00,000	₹15,60,000
Units of production	7,500	7,800
Standard time for one unit	2 hours	-
Actual hours worked	-	16,000 hours

#### **Required**:

CALCULATE (i) Fixed Overhead Cost Variance (ii) Fixed Overhead Expenditure Variance (iii) Fixed Overhead Volume Variance (iv) Fixed Overhead Efficiency Variance and (v) Fixed Overhead Capacity Variance.

#### **SOLUTION**

- (i) Fixed Overhead Cost Variance:
  - = Overhead absorbed for actual production Actual overhead incurred

0

= 
$$\left(\frac{₹15,00,000}{7,500} \times 7,800\right) - ₹15,60,000$$
 =

- (ii) Fixed Overhead Expenditure Variance:
  - = Budgeted overhead Actual overhead
  - = ₹15,00,000 ₹15,60,000 = ₹60,000 (A)
- (iii) Fixed Overhead Volume Variance:

= Absorbed overhead – Budgeted overhead

$$= \left(\frac{₹15,00,000}{7,500} \times 7,800\right) - ₹15,00,000 = ₹60,000 \text{ (F)}$$



- (iv) Fixed Overhead Efficiency Variance:
  - = Std. Rate (Std. hours for actual production Actual hours)

= ₹100 (15,600 -16,000) = ₹40,000 (A)

- (v) Fixed Overhead Capacity Variance:
  - = Std. Rate (Actual hours Budgeted hours)
  - $= \frac{₹15,00,000}{7,500 \times 2} \times (16,000 \text{ hours} 15,000 \text{ hours})$
  - = ₹100 (16,000- 15,000) = ₹1,00,000 (F)

#### **ILLUSTRATION 8**

The overhead expense budget for a factory producing to a capacity of 200 units per month is as follows:

Description of overhead	Fixed cost per unit in ₹	Variable cost per unit in ₹	Total cost per unit in ₹
Power and fuel	1,000	500	1,500
Repair and maintenance	500	250	750
Printing and stationary	500	250	750
Other overheads	1,000	500	1,500
	₹3,000	₹1,500	4,500

The factory has actually produced only 100 units in a particular month. Details of overheads actually incurred have been provided by the accounts department and are as follows:

Description of overhead	Actual cost
Power and fuel	₹4,00,000
Repair and maintenance	₹2,00,000
Printing and stationary	₹ 1,75,000
Other overheads	₹3,75,000

You are required to CALCULATE the Overhead volume variance and the overhead expense variances.

#### **SOLUTION**

#### Overheads volume variance (in case of fixed overhead):

Standard fixed overheads per unit (SR) : ₹3,000 (Given)

Actual production	: 100 units
Actual production	: 100 units

Standard production (capacity) : 200 units

Fixed Overhead Volume Variance:

13.36

= Absorbed overhead – Budgeted Overhead

- = (₹3,000 × 100 units) (₹3,000 × 200 units)
- = ₹3,00,000 ₹6,00,000 = ₹3,00,000 (Adverse)

#### **Overhead expense variances**

For variable overhead:

= AQ (SR - AR)

= 100 units (₹1,500 - ₹1,500) = Nil

For fixed overhead:

= Budgeted Overhead – Actual Overhead

- = (₹3,000 × 200 units) (Total overhead Variable overhead)
- = (₹3,000 × 200 units) (₹11,50,000 ₹1,500 ×100 units)
- = ₹6,00,000 (₹11,50,000 ₹1,50,000)
- = ₹6,00,000 ₹10,00,000 = ₹4,00,000 (Adverse)

#### **ILLUSTRATION 9**

The following information was obtained from the records of a manufacturing unit using standard costing system.

	Standard	Actual
Production	4,000 units	3,800 units
Working days	20	21
Machine hours	8,000 hours	7,800 hours
Fixed Overhead	₹4,00,000	₹3,90,000
Variable Overhead	₹1,20,000	₹1,20,000

You are required to CALCULATE the following overhead variance:

- (a) Variable overhead variances
- (b) Fixed overhead variances

**SOLUTION** 

# (a) Variable Overhead Variances

- (i) Variable Overhead Variance:
  - = Std. overhead for actual production Actual overhead

$$= \left(\frac{₹1,20,000}{4,000\,\text{units}} \times 3,800\,\text{units}\right) - ₹1,20,000$$

(ii) Variable Overhead Expenditure Variance:

$$= \left(\frac{₹1,20,000}{8,000 \text{ hours}} \times 7,800 \text{ hours}\right) - ₹1,20,000$$

(iii) Variable Overhead Efficiency Variance:

= Std. Rate per hour (Std. hours for actual production – Actual hours)

$$= \frac{\cancel{1,20,000}}{8,000 \text{ hours}} \times \left[ \left( \frac{8,000 \text{ hours}}{4,000 \text{ units}} \times 3,800 \text{ units} \right) - 7,800 \text{ hours} \right]$$

= ₹15 × (7,600 hours - 7,800 hours) = ₹3,000 (A)

# (b) Fixed Overhead Variance:

(i) Fixed Overhead Variance:

$$= \{(SR \times SH) - (AR \times AH)\}$$

$$= \left(\frac{₹4,00,000}{4,000 \text{ units}} \times 3,800 \text{ units}\right) - ₹3,90,000$$

(ii) Fixed Overhead Expenditure Variance:

13.38

= Budgeted Overhead – Actual Overhead

- (iii) Fixed Overhead Volume Variance:
  - = Absorbed overhead Budgeted Overhead

= 
$$\left(\frac{₹4,00,000}{4,000 \text{ units}} \times 3,800 \text{ units}\right)$$
 - ₹4,00,000

- (iv) Fixed Overhead Efficiency Variance:
  - = SR × (Std. hours for actual production Actual hours)
  - = ₹50 × {(2 hours × 3,800 units) 7,800 hours}

- (v) Fixed Overhead Capacity Variance:
  - = SR × (Actual hours Revised budgeted hours)

$$= ₹50 \times \left[ 7,800 \text{ hours} - \frac{8,000}{20 \text{ days}} \times 21 \text{ days} \right]$$

- (vi) Fixed Overhead Calendar Variance:
  - = Rate per day (Budgeted days Actual days) =  $\frac{₹4,00,000}{20 \text{ days}} \times (20 \text{ days} - 21 \text{ days}) = 20,000 \text{ (F)}$

# (C) 13.8 ADVANTAGES AND CRITICISM OF STANDARD COSTING

# **13.8.1 Advantages of Standard Costing**

Following are the advantages of standard costing.

(i) It serves as a basis for measuring operating performance and cost control. It is possible by setting standards, proper classification and

determination of variances. It serves as a signal for prompt corrective action. It helps to report exceptional variances i.e. the only matters which are not proceeding according to plan are reported. This enables the managers to concentrate on essential matters only.

- (ii) **It aids price fixing**. Standard costing can be used to predict costs. Although actual cost may vary from day to day, standard costs will remain stable over a period of time and, where demand for a product is elastic, this information can be used as a basis for fixing the selling price.
- (iii) Introduction of standard costing facilitates evaluation of jobs and introduction of incentives. Job values can be determined by the use of evaluation and scale of wages fixed according to the responsibility involved in each job.
- (iv) Standard costing facilitates the estimation of the cost of new products with greater accuracy.
- (v) It serves as a **basis for inventory valuation**. Standard costs are used for inventory valuation. A further advantage of this procedure is that material stock can be recorded in terms of quantities only.
- (vi) Standard costing is also used for the measurement of profit. The question of correct approach of calculating profit is very much related to methods of stock valuation and absorption of fixed overheads. Standard costing eliminates any variations in profit due to changes in stock values from one period to another thus provides a basis for the measurement of profit.
- (vii) Standard costing is used in planning, budgeting and decision making. Standard costs being the pre-determined costs, are particularly useful in planning and budgeting.
- (viii) Standard costing is **used in standardisation of products, operations and processes**, it improves the overall production efficiency and reduces costs.
- (ix) It provides objectives and targets to be achieved by each level of management and defines the responsibilities of departmental managers. Thus the system serves as an incentive to the departmental head to achieve the targets set by the company.
- (x) Standard costing sets a uniform basis for comparison of all elements of costs. Since care is taken in setting standards, the standards become

#### 13.40

### COST AND MANAGEMENT ACCOUNTING

unchanging units of comparison. The standard hour may be used as a basic unit to compare dissimilar products or processes.

(xi) The maximum use of working capital, plant facilities and current assets is assured because wastage of materials and loss due to idle time are closely controlled.

# **13.8.2 Criticism of Standard Costing**

The following are some of the criticism which may be leveled against the standard costing system. The arguments have been suitably answered as stated against each by advocates of the standard costing and hence they do not invalidate the usefulness of the system to business enterprises.

(i) *Variation in price:* One of the chief problem faced in the operation of the standard costing system is the precise estimation of likely prices or rate to be paid. The variability of prices is so great that even actual prices are not necessarily adequately representative of cost. But the use of sophisticated forecasting techniques should be able to cover the price fluctuation to some extent. Besides this, the system provides for isolating uncontrollable variances arising from variations to be dealt with separately.

(ii) *Varying levels of output:* If the standard level of output set for predetermination of standard costs is not achieved, the standard costs are said to be not realised. However, the statement that the capacity utilisation cannot be precisely estimated for absorption of overheads may be true only in some industries of jobbing type. In vast majority of industries, use of forecasting techniques, market research, etc., help to estimate the output with reasonable accuracy and thus the variation is unlikely to be very large. Prime cost will not be affected by such variation and, moreover, variance analysis helps to measure the effects of idle time.

(iii) *Changing standard of technology:* In case of industries that have frequent technological changes affecting the conditions of production, standard costing may not be suitable. This criticism does not affect the system of standard costing. Cost reduction and cost control is a cardinal feature of standard costing because standards once set do not always remain stable. They have to be revised.

(iv) Attitude of technical people: Technical people are accustomed to think of standards as physical standards and, therefore, they will be misled by standard costs. Since technical people can be educated to adopt themselves to the system through orientation courses, it is not an insurmountable difficulty.

(v) *Mix of products:* Standard costing presupposes a pre-determined combination of products both in variety and quantity. The mixture of materials used to manufacture the products may vary in the long run but since standard costs are set normally for a short period, such changes can be taken care of by revision of standards.

(vi) Level of Performance: Standards may be either too strict or too liberal because they may be based on (a) theoretical maximum efficiency, (b) attainable good performance or (c) average past performance. To overcome this difficulty, the management should give thought to the selection of a suitable type of standard. The type of standard most effective in the control of costs is one which represents an attainable level of good performance.

(vii)Standard costs cannot possibly reflect the true value in exchange. If previous historical costs are amended roughly to arrive at estimates for ad hoc purposes, they are not standard costs in the strict sense of the term and hence they cannot also reflect true value in exchange. In arriving at standard costs, however, the economic and technical factors, internal and external, are brought together and analysed to arrive at quantities and prices which reflect optimum operations. The resulting costs, therefore, become realistic measures of the sacrifices involved.

(viii) *Fixation of standards may be costly*: It may require high order of skill and competency. Small concerns, therefore, feel difficulty in the operation of such system.

# SUMMARY

- **Standard Costing:** A technique which uses standards for costs and revenues for the purposes of control through variance analysis.
- **Standard Price:** A predetermined price fixed on the basis of a specification of a product or service and of all factors affecting that price.
- **Standard Time:** The total time in which task should be completed at standard performance.
- **Variance:** A divergence from the predetermined rates, expressed ultimately in money value, generally used in standard costing and budgetary control systems.
- **Variance Analysis:** The analysis of variances arising in standard costing system into their constituent parts.

#### 13.42

# COST AND MANAGEMENT ACCOUNTING

- Revision Variance: It is the difference between the original standard cost and the revised standard cost of actual production.
- **Basic Standard:** A standard fixed for a fairly long period.
- **Current Standard:** A standard fixed for a short period.
- **Estimated Cost:** An estimate of what the cost is likely to be during a given period of time.
- **Ideal Cost:** A cost which should be incurred during a period under ideal conditions.

#### **Important Formulas**

#### Material Variance:

	Material Costs Variance	= (Std. qty × Std. Price) – (Actual qty × Actual price)
Material Usage Variance		= Std. price (Std. Qty. – Actual qty.)
	Material Price Variance	= Actual qty. (Std. price – Actual price)
	Material Cost Variance	= Material usage variance + Material price variance
	Material Mix Variance	= SP (RSQ – AQ)
	Material Yield Variance	= SP (SQ – RSQ)

#### Labour Variance:

Labour Cost Variance = (Std. time × Std. Rate) – (Actual time × Actual rate) Labour Efficiency Variance = Std. rate (Std. time – Actual time) Labour Rate Variance = Actual time (Std. rate – Actual rate) Labour Idle Time Variance = Idle time x Std. rate Labour Cost Variance = Labour Efficiency Variance + Labour Rate Variance Labour Mix Variance = SR (RSH – AH) Labour Yield Variance = SR (SH – RSH)

### • Fixed Overhead Variances:

- F.O. Cost Variance = Recovered Overhead Actual Overhead
- F.O. Expenditure Variance = Budgeted Overhead Actual Overhead
- F.O. Volume Variance = Recovered Overhead Budgeted Overhead
- F.O. Efficiency Variance = Recovered Overhead Standard Overhead

- F.O. Capacity Variance = Standard Overhead Budgeted Overhead
- F.O. Calendar Variance = SR (Actual no. of working days Std. no. working days)

# Variable Overhead Variances

V.O. Cost variance = Recovered Overhead – Actual Overhead

V.O. Expenditure Variance = Standard Overhead – Actual Overhead

V.O. Efficiency Variance = Recovered Overhead – Standard Overhead

# **TEST YOUR KNOWLEDGE**

# **MCQs based Questions**

- 1. Under standard cost system the cost of the product determined at the beginning of production is its:
  - (a) Direct cost
  - (b) Pre-determined cost
  - (c) Historical cost
  - (d) Actual cost
- 2. The deviations between actual and standard cost is known as
  - (a) Multiple analysis
  - (b) Variable cost analysis
  - (c) Variance analysis
  - (d) Linear trend analysis
- 3. The standard which is attainable under favourable conditions is
  - (a) Theoretical standard
  - (b) Expected standard
  - (c) Normal standard
  - (d) Basic standard
- 4. The standard most suitable from cost control point of view is
  - (a) Normal standard
  - (b) Theoretical standard

- 13.44
- (c) Expected standard
- (d) Basic standard
- 5. Overhead cost variances is
  - (a) The difference between overheads recovered on actual output actual overhead incurred.
  - (b) The difference between budgeted overhead cost and actual overhead cost.
  - (c) Obtained by multiplying standard overhead absorption rate with the difference between standard hours for actual output and actual hours worked.
  - (d) None of the above
- 6. Which of the following variance arises when more than one material is used in the manufacture of a product
  - (a) Material price variance
  - (b) Material usage variance
  - (c) Material yield variance

- (d) Material mix variance
- 7. If standard hours for 100 units of output are 400 @ ₹2 per hour and actual hours take are 380 @ ₹ 2.25 per, then the labour rate variance is
  - (a) ₹ 95 (adverse)
  - (b) ₹ 100 (adverse)
  - (c) ₹ 25 (favourable)
  - (d) ₹ 120 (adverse)
- 8. Controllable variance are best disposed-off by transferring to
  - (a) Cost of goods sold
  - (b) Cost of goods sold and inventories
  - (c) Inventories of work–in–progress and finished goods
  - (d) Costing profit and loss account

#### 9. Idle time variance is obtained by multiplying

- (a) The difference between standard and actual hours by the actual rate of labour per hour
- (b) The difference between actual labour hours paid and actual labour hours worked by the standard rate
- (c) The difference between standard and actual hours by the standard rate of labour per hour
- (d) None of the above.

# 10. Basic standards are

- (a) Those standards, which require high degree of efficiency and performance.
- (b) Average standards and are useful in long term planning.
- (c) Standards, which can be attained or achieved
- (d) Assuming to remain unchanged for a long time.

# **Theoretical Questions**

- 1. DISCUSS the process of setting standards.
- 2. DISCUSS the types of standards.
- 3. HOW material usage standard is set
- 4. DISCUSS the various types of fixed overhead variances.

# **Practical Questions**

1. For making 10 kg. of CEMCO, the standard material requirements is:

Material	Quantity	Rate per kg. (₹)
А	8 kg	6.00
В	4 kg	4.00

During April, 1,000 kg of CEMCO were produced. The actual consumption of materials is as under:

Material	Quantity (Kg.)	Rate per kg. (₹)
А	750	7.00
В	500	5.00

CALCULATE (A) Material Cost Variance; (b) Material Price Variance; (c) Material usage Variance.

2. The standard mix to produce one unit of a product is as follows:

Material X	60 units @ ₹ 15	per unit	=	900
Material Y	80 units @ ₹ 20	per unit	=	1,600
Material Z	<u>100 units</u> @ ₹ 25	per unit	=	<u>2,500</u>
	<u>240 units</u>			<u>5,000</u>

During the month of April, 10 units were actually produced and consumption was as follows:

Material X	640 units @ ₹ 1 <mark>7.50 p</mark>	er unit =	11,200	
Material Y	950 units @ ₹ 18.00 p	er unit =	17,100	
Material Z	<u>870 units</u> @ ₹ 2 <mark>7</mark> .50 p	er unit =	<u>23,925</u>	
	2,460 units	<u>52,</u>	<u>225</u>	

CALCULATE all material variances.

13.46

3. The following standards have been set to manufacture a product:

Direct Material:	(₹)
2 units of A @ ₹ 4 per unit	8.00
3 units of B @ ₹3 per unit	9.00
15 units of C @ ₹1 per unit	<u>15.00</u>
	32.00
Direct Labour: 3 hours @ ₹8 per hour	<u>24.00</u>
Total standard prime cost	56.00

The company manufactured and sold 6,000 units of the product during the year. Direct material costs were as follows:

12,500 units of A at ₹4.40 per unit

18,000 units of B at ₹2.80 per unit

88,500 units of C at ₹1.20 per unit

The company worked 17,500 direct labour hours during the year. For 2,500 of these hours, the company paid at ₹12 per hour while for the remaining, the wages were paid at standard rate.

CALCULATE (i) Materials price variance & Usage variance and (ii) Labour rate & Efficiency variances.

4. XYZ Company has established the following standards for factory overheads.

Variable overhead per unit:	₹ 10/-
Fixed overheads per month	₹ 1,00,000
Capacity of the plant 20,000	units per month.
The actual data for the mont	th are as follows:
Actual overheads incurred	₹ 3,00,000
Actual output (units)	15,000 units
Required:	
CALCULATE overhead varian	ces viz :
(i) Production volume varia	ance
(ii) Overhead expense varia	ance

5. A company has a normal capacity of 120 machines, working 8 hours per day for 25 days in a month. The fixed overheads are budgeted at ₹1,44,000 per month. The standard time required to manufacture one unit of product is 4 hours.

In April, 20X2, the company worked 24 days of 840 machine hours per day and produced 5,305 units of output. The actual fixed overheads were ₹1,42,000.

CACULATE:

- (i) Expense variance
- (ii) Volume variance
- (iii) Total fixed overheads variance.
- 6. Following information is available from the records of a factory:

	Budget	Actual
Fixed overhead for June, 20X2	₹10,000	₹12,000
Production in June, 20X2 (units)	2,000	2,100

Standard time per unit (hours)	10	-
Actual hours worked in June	_	21,000

CALCULATE:

- (i) Fixed overhead cost variance,
- (ii) Expenditure variance,
- (iii) Volume variance.
- 7. XYZ Ltd. has furnished you the following information for the month of August, 20X2:

	Budget	Actual
Output (units)	30,000	32,500
Hours	30,000	33,000
Fixed overhead	₹ 45,000	50,000
Variable overhead	₹ 60,000	68,000
Working days	25	26

CALCULATE overhead variances.

8. S.V. Ltd. has furnished the following data:

	Budget	Actual, July (20X2)
No. of working days	25	27
Production in units	20,000	22,000
Fixed overheads	₹ 30,000	₹ 31,000

Budgeted fixed overhead rate is ₹1.00 per hour. In July, 20X2, the actual hours worked were 31,500.

CALCULATE the following variances:

- (i) Volume variance.
- (ii) Expenditure variance.
- (iii) Total overhead variance.
- 9. The following data has been collected from the cost records of a unit for computing the various fixed overhead variances for a period:

13.49

Number of budgeted working days	25
Budgeted man-hours per day	6,000
Output (budgeted) per man-hour (in units)	1
Fixed overhead cost as budgeted	₹ 1,50,000
Actual number of working days	27
Actual man-hours per day	6,300
Actual output per man-hour (in-units)	0.9
Actual fixed overhead incurred	₹ 1,56,000
CALCULATE fixed overhead variances:	
(a) Expenditure Variance	
(b) Volume Variance,	
(c) Fixed Cost Variance.	

10. J.K. Ltd. manufactures NXE by mixing three raw materials. For every batch of 100 kg. of NXE, 125 kg. of raw materials are used. In April, 20X2, 60 batches were prepared to produce an output of 5,600 kg. of NXE. The standard and actual particulars for April, 20X2, are as follows :

	Standard			Actual	Quantity of
Raw Materials	Mix	Price per kg.	Mix	Price per Kg.	Raw Materials Purchased
	(%)	(₹)	(%)	(₹)	(Kg.)
А	50	20	60	21	5,000
В	30	10	20	8	2,000
C	20	5	20	6	1,200

CALCULATE all variances.

# **ANSWERS/ SOLUTIONS**

# Answers to the MCQs based Questions

1.	(b)	2.	(C)	3.	(a)	4.	(C)	5.	(a)	6.	(d)
----	-----	----	-----	----	-----	----	-----	----	-----	----	-----

7. (a) 8. (d) 9. (b) 10. (d)

# **Answers to the Theoretical Questions**

**1.** Please refer paragraph 13.3

13.50

- **2.** Please refer paragraph 13.2
- **3.** Please refer paragraph 13.7.1
- **4.** Please refer paragraph 13.7.4

1.

# **Answers to the Theoretical Questions**

Basic Calculations							
	Standa	rd for	1,0	)00 kg.	Actual for 1,000 kg.		
	Qty.	Rate		Amount	Qty.	Rate	Amount
	Kg.	(₹)		(₹)	Kg.	(₹)	(₹)
A	800*	6		4,800	750	7	5,250
В	400*	4		1,600	500	5	2,500
Total	1,200			6,400	1,250		7,750
(* A- 8÷10 ×1	000 = 800	B	- 4	÷10 × 100	00 = 400)		
Calculation o	of Variance	es:					
				Ctal cost	for other		A stud so st
(a) Materia	ai Cost var	lance	=	Sta. cost	for actual	output –	Actual cost
MCV			=	6,400 - 7,	750 = ₹1,	350 (A)	
(b) Materia	al Price Va	riance	= (	SP – AP) >	× AQ		
A =	(6 – 7) × <sup>-</sup>	750 = ₹	ŧ 75	50 (A)			
В =	(4 – 5) × 1	500 = <u>₹</u>	<u>₹ 5(</u>	<u>)0 (A)</u>			
MPV		= ₹	1,2	<u>50 (A)</u>			
(c) Materia	I Usages \	/arianc	e =	(SQ – AC	) × SP		
А	= (800	0 – 750	) ×	6= ₹ 300	(F)		
В	= (400	0 – 500	) ×	4= <u>₹ 400</u>	<u>(A)</u>		
MUV				= <u>₹ 100</u>	<u>(A)</u>		

#### Check

MCV = MPV + MUV

1,350 (A)= 1,250 (A) + 100 (A)

2.

			dard <sup>·</sup>		1			tual for 10	1	
Ma	terial	Qty.		te	Ar	nount	Qty.	Rate	Amount	
		units	_	<b>F)</b>		(₹)	units	(₹)	(₹)	
	Х	600		15		9,000	640		11,200	
	Y	800		20		16,000	950		17,100	
_	Z	1,000		25		25,000	870		23,925	
	otal	2,400		_		50,000	2,460		52,225	
1.	Mate	erial Cost	Varia	nce :	= Sta	andard o	cost – Ac	tual cost		
			=	₹ 50	,000	) – ₹ 52,2	225			
		м	CV =	₹ 2,2	225	(A)				
2.	Mate	erial Price	e Varia	ance		= (Std.	Price – /	Actual Price	e) × Actual Q	ty.
	Mate	erial X	=	(15 ·	- 17	.50) × 64	40 = ₹	1,600 (A)		
	Mate	erial Y	=	(20 -	- 18	) × 950	= ₹	1,900 (F)		
	Mate	erial Z	=	(25 -	- 27	.50) × 8 <sup>.</sup>	70 = <u>₹</u>	<u>2,175 (A)</u>		
	MPV	/					= ₹	<u>1,875 (A)</u>		
3.	Mate	erial Usag	ge Var	ianc	е	= (Std.	Qty. – A	ctual Qty.)	× Std. Price	
	Mate	erial X	=	(600	) – 6	40) × 15	5 = ₹	600 (A)		
	Mate	erial Y	=	(800	) – 9	50) × 20	) =₹	3,000 (A)		
	Mate	erial Z	=	(1,0	00 –	870) × 2	25 = <u>₹</u>	<u>3,250 (F)</u>		
	MU۱	/					= ₹	<u>350 (A)</u>		
	Chee	ck M	CV =	MPV	/ + N	ΛUV				
		₹2	2,225	(A) =	₹1,	875 (A)	+ ₹350 (/	4)		
4.	Mate	erial Mix	Variar	nce :	= (R	evised S	td. Qty	- Actual Qt	y.) × Std. Prio	ce
	Mate	erial X	=	(615	5* - (	640) × 1	5	= ₹ 375	(A)	
	Mate	erial Y	=	(820	)* – 9	950) × 2	0	= ₹2,600	(A)	

13.52

# COST AND MANAGEMENT ACCOUNTING

	Material Z	= (1,025 – 870) × 25	= <u>₹3,875 (F)</u>
	MMV		= <u>₹ 900 (F)</u>
	*Revised Sta	ndard Quantity (RSQ) is calcu	lated as follows:
	Material X =	$=\frac{2460}{2400}$ × 600 = 615 units	
	Material Y =	$=\frac{2460}{2400} \times 800 = 820$ units	
	Material Z =	$=\frac{2460}{2400} \times 1,000 = 1,025$ units	
5.	Material Yiel	d Variance = (Std. Qty - Revis	ed Std. Qty.) × Std. Price
	Material X	= (60 <mark>0 - 615) × 15</mark>	= ₹ 225 (A)
	Material Y	= (80 <mark>0</mark> - 820) × 20	= ₹ 400 (A) ● ●
	Material Z	= (1,0 <mark>00 - 1,025) × 25</mark>	= <u>₹ 625 (A)</u>
	MYV		= <u>₹ 1,250 (A)</u>
	Check		
	MUV =	= MMV + MYV (Or MRUV)	
	₹350 (A) =	= ₹900 (F) + ₹1,250 (A)	
		or	
	MCV =	= MPV + MMV + MYV (Or MR	UV)
	₹2,225 (A) =	<mark>= ₹1,875 (A)</mark> + ₹900 (F) + ₹1,2	50 (A)

For Material Cost Variances 3.

	SQ × SP	AQ × AP	AQ × SP
А	12,000 × 4 = 48,000	12,500 × 4.40 = 55,000	12,500 × 4 = 50,000
В	18,000 × 3 = 54,000	18,000 × 2.80 = 50,400	18,000 × 3 = 54,000
С	90,000 × 1 = 90,000	88,500 × 1.20 = 1,06,200	88,500 × 1 = 88,500
Total	₹ 1,92,000	₹ 2,11,600	₹1,92,500

Variances:

Material Price Variance = Actual quantity (Std. price – Actual price)

- =  $(AQ \times SP) (AQ \times AP)$ Or,
- Or, = ₹ 1,92,500 - ₹2,11,600

= ₹ 19,100 (A)



#### Material Usage Variance = Standard Price (Std. Quantity – Actual Quantity)

Or,  $= (SP \times SQ) - (SP \times AQ)$ 

For Labour Cost Variance :

	SH × SR	AH × AR	AH × SR
Labour	(6,000 × 3) × ₹ 8	2,500 × 12 = 30,000	17,500 × 8 =
	= 1,44,000	15,000 × 8 = 1,20,000	1,40,000
Total	₹ 1,44,000	₹ 1,50,000	₹ 1,40,000

Variances:

Labour Rate Variance: Actual Hours (Std. Rate – Actual Rate)Or,=  $(AH \times SR) - (AH \times AR)$ Or,=  $\overline{1},40,000 - \overline{1},50,000$ Labour Efficiency Variance:Standard Rate (Std. Hours – Actual Hours)Or,=  $(SR \times SH) - (SR \times AH)$ Or,=  $\overline{1},44,000 - \overline{1},40,000$ =  $\overline{1},44,000 - \overline{1},40,000$ 

# 4. Production/ Overhead volume variance (only for fixed overhead)

Fixed Overhead Volume Variance:

= Absorbed overhead – Budgeted Overhead

= ₹75,000 - ₹1,00,000 = ₹25,000 (Adverse)

#### **Overhead expense variances**

For variable overhead:

$$= AQ (SR - AR)$$

= 15,000 units (₹10 - ₹10) = Nil

For fixed overhead:

- = Budgeted Overhead Actual Overhead
- = (₹5 × 20,000 units) (Total overhead Variable overhead)

= (₹5 × 20,000 units) – (₹3,00,000 - ₹10 ×15,000 units)

= ₹1,00,000 - (₹3,00,000 - ₹1,50,000)

= ₹1,00,000 - ₹1,50,000 = ₹50,000 (Adverse)

### 5. Working Notes:

13.54

		Budget	Actual
1.	Working hours per month	24,000	20,160
2.	Production units per month = (Budget 24,000 ÷ 4 hrs, Actual given)	6,000	5,305
3.	Standard fixed overhead rate per unit = ₹1,44,000 ÷ 6,000 = ₹ 24		
4.	Standard fixed overhead rate per hour = ₹1,44,000 ÷ 24,000 = ₹6		
5.	Standard fixed overhead rate per day = ₹1,44,000 ÷ 25 = ₹ 5,760		

Fixed Overhead Variances:

Actual Fixed overhead incurred = ₹1,42,000 (given)

Budgeted fixed overhead for the period = ₹1,44,000.



Standard fixed overhead for actual production

= (Standard output for actual time × Standard Fixed Overhead per unit)

= 5,305 × ₹24 = ₹1,27,320.

#### Variances:

(i)	F.O. Expenditure Variance	= (Budgeted fixed overhead – Actual fixed overhead)
		= 1,44,000 - 1,42,000 = ₹ 2,000 (F)
(ii)	Total Volume Variance overhead)	= (Standard fixed overhead – Budgeted fixed
		= 1,27,320 - 1,44,000 = ₹16,680 (A)
(iii)	Fixed overhead variance	= (Standard fixed overhead – Actual Fixed overhead)
		= 1,27,320 - 1,42,000 = ₹14,680 (A)

	Alternatively:	
	Expenditure Variance + Volume	e Variance = 2,000 (F) + 16,680 (A) = ₹14, 680 (A)
6.	For fixed overhead variance	25:
	Actual F.O. incurred (given) Budgeted F.O. for the period Standard F.O. for production time × Standard Fixed Overh	on (Standard output for actual
	2,100 units × {₹10,000 ÷ 2,00	
	(i) Fixed Overhead Variance	= Standard F.O. – Actual F.O.
	(,	= ₹ 10,500 – ₹12,000
		= ₹1,500 (A)
	(ii) F.O. Expenditure Variance	= Budgeted F.O – Actual F.O.
		= ₹10,000 – ₹12,000
		= ₹2,000 (A)
	(iii) F.O. Volume Variance	= Standard F.O – Budgeted F.O.
		= ₹10,500 - ₹ 10,000
		= ₹ 500 (F)
7.	Basic Calculations:	
	Standard hours per unit	$= \frac{\text{Budgeted hours}}{\text{Budgeted units}} = \frac{30,000}{30,000} = 1 \text{ hour}$
	Std. hrs. for actual output	= 32,500 units × 1 hr = 32,500
	Standard overhead rate per	hour = $\frac{Budgeted overhead}{Budgeted hours}$
	For fixed overhead	= $\frac{45,000}{30,000}$ = ₹1.50 per hour
	For variable overhead	$= \frac{60,000}{30,000} = ₹2 \text{ per hour}$
	Std. F.O. rate per day	= ₹45,000 ÷ 25 days = ₹1,800
	Recovered overhead	= Std. hrs. for actual output × St. rate
	For fixed overhead	= 32,500 hrs. × ₹1.50 = ₹48,750

For variable overhead	= 32,500 hrs. × ₹2 = ₹65,000
Standard overhead	= Actual hours × Std. rate
For fixed overhead	= 33,000 × 1.50 = ₹49,500
For variable overhead	= 33,000 × 2 = ₹66,000
Revised budget hours	$= \frac{\text{Budgeted hours}}{\text{Budgeted days}} \times \text{Actual days}$
	$=\frac{30,000}{25}$ × 26 = 31,200 hours
	25

Revised budgeted overhead (for fixed overhead) = 31,200 × 1.50 = ₹ 46,800

# **Calculation of variances**

Fixed Overhead Variances:

(i)	F.O. cost Variance	= Recovered Overhead – Actual Overhead
		= 48,750 - 50,000
		= ₹1,250 (A)
(ii)	F.O. Expenditure Variance	e = Budgeted Overhead – Actual Overhead
		= 45,000 - 50,000
		= ₹ 5,000 (A)
(iii)	F.O. Volume Variance	= Recovered Overhead – Budgeted Overhead
		= 48,750 - 45,000
		= ₹ 3,750 (F)
(iv)	F.O. Efficiency Variance	= Recovered Overhead – Standard Overhead
		= 48,750 – 49,500 = ₹750 (A)
(v)	F.O. Capacity Variance	= Standard Overhead- Revised Budgeted Overhead
		= 49,500-46800 =₹ 2,700 (F)
(v)	Calendar Variance	= $(Actual Days - Budget Days) \times St. rate per day.$
		= (26 – 25) × 1,800 = ₹1,800 (F)
Vari	able Overhead Variance	S

(i)	V.O. Cost variance	= Recovered Overhead – Actual Overhead		
		= 65,000 - 68,000 = ₹ 3,000 (A)		



(ii)	V.O. Expenditure V	ariance=	Standard Overhead	Overhead	-	Actual	
		66.000		2 000 (A)			
			- 68,000 = ₹				
(iii	V.O. Efficiency Variance				Overh	lead	
		= 65,000 ·	- 66,000 = ₹1	,000 (A)			
Ch	eck						
(i)	F.O. Cost Variance	= Expend	iture variance	e + Volume v	ariano	ce	
	1,250 (A)	= 5,000 (A	A) + 3,750 (F)				
(::)	F.O. Volume Variance	Efficien	cy _ Capacity	Calendar			
(ii)	F.O. VOlume variance	—	e Variance				
	3,750 (F)	= 750 (A)	+ 2,700 (F) +	1,800 (F)			
(iii)	V.O. Cost Variance	= Expend	iture Variance	e + Efficiency	/ Varia	ance	
	3,000 (A)	= 2,000 (A	A) + 1,000 (A)				
Fo	r Fixed Overhead Variar		, , , , , , , , , , , , , , , , , , ,				
					<b>T</b> 24		
	tual fixed overhead incurre					1,000	
	Budgeted fixed overhead for the period ₹ 30,000						
Standard fixed overhead for production (Standard output for actual time × Standard Fixed Overhead per unit) (₹ 30,000 ÷ ₹ 33,000							
	000 units) × 22,000	d Overnea	ad per unit)	(< 30,000 ÷	₹33	3,000	
Con	nputation of Variances:						
(i)	Fixed overhead expendit	<mark>ure</mark> variano	ce:				
	= Budgeted fixed overh	ead – Actu	al fixed overl	nead			
	= ₹30,000 – ₹31,000			= ;	₹ 1,00	0 (A)	
(ii	Fixed overhead volume v	variance:					
	= Standard fixed ov overhead	erhead –	Budgeted	fixed			
	= ₹33,000 - ₹ 30,000			=	₹ 3,00	00 ( <i>F</i> )	

8.

# 13.58

#### *(iii) Fixed overhead variance:*

= Standard fixed overhead – Actual fixed overhead

= ₹33,000 - ₹ 31,000

= ₹ 2,000 (*F*)

# 9. For Fixed overheads Variances:

Actual fixed overhead incurred = ₹1,56,000

Budgeted fixed overhead for the period = 1,50,000

Standard fixed overhead for production (Standard output for actual time × Standard Fixed Overhead per unit)

(6,300 hrs × 27 days × 0.9) × (₹1,50,000 ÷ 1,50,000 units) = ₹1,53,090

(a)	Fixed Overhead Expenditure Variance		Budgetedfixedoverhead $-$ Actual fixed overhead₹ 6,000 (A)₹1,50,000 - ₹1,56,000 =
(b)	Fixed Overhead	=	Standard fixed overhead –
(0)	Volume		Budgeted fixed overhead
	Variance	=	₹1, <mark>5</mark> 3,090 – ₹1,50,000 = ₹3,090 (F)
(c)	Fixed Overhead	=	Standard fixed overhead –
	Variance		Ac <mark>tual f</mark> ixed overhead
		=	₹1, <mark>5</mark> 3,090 - ₹ 1,56,000 = ₹ 2,910 (A)
Act	ual material used	_ 1	$125 ka \times 60 = 7500 ka$

**10.** Actual material used =  $125 \text{ kg} \times 60 = 7,500 \text{ kg}$ .

Actual cost of actual material used (AQ × AR) (₹)

А	(60%)	4,500 kg × ₹21 =	94,500
В	(20%)	1,500 kg × ₹ 8 =	12,000
С	(20%)	<u>1,500</u> kg × ₹ 6 =	9,000
		<u>7,500</u>	<u>1,15,500</u>

#### Standard cost of actual material used (AQ × SR) (₹)

А	4,500 kg × ₹20 =	90,000
В	1,500 kg × ₹10 =	15,000
С	<u>1,500</u> kg × ₹ 5 =	7,500
	<u>7,500</u>	<u>1,12,500</u>

# Standard cost of material, if it had been used in standard proportion (Standard Proportion × Standard Rate)

			(₹)
А	(50%)	3,750 kg × ₹20 =	75,000
В	(30%)	2,250 kg × ₹10 =	22,500
С	(20%)	<u>1,500</u> kg × ₹ 5 =	7,500
		<u>7,500</u>	<u>1,05,000</u>

# Standard cost of production (SQ for actual production × SR)

Standard	d cost of output for	100 kg:	(₹)	
Α	62.50 kg ×	₹20 =	1,250	
В	37.50 kg ×	₹10 =	375	
С	<u>25.00</u> kg ×	₹5=	125	
	<u>125.00</u>		<u>1,750</u>	

Standard cost for output of 5,600 kg.

= 1,750/100 kg × 5,600 kg. = ₹ 98,000

Material Price Variance = Standard cost of actual material used – Actual cost of actual material used = ₹1,12,500 – ₹1,15,500 = ₹ 3,000 (A)

Material Usage Variance = Standard cost of production – Standard cost of actual material used = ₹ 98,000 – ₹1,12,500 = ₹14,500 (A)

**Note:** Material Price Variance can be calculated at the time of purchase as well. In that case, material variance will be as follows:

#### Actual cost of material purchased

А	5,000 kg × ₹21	= ₹	1,05,000
В	2,000 kg × ₹ 8	= ₹	16,000
С	1,200 kg × ₹ 6	= ₹	7,200
			<u>1,28,200</u>

# Standard cost of material purchased

A 5,000 kg × ₹20 = ₹ 1,00,000

В	2,000 kg × ₹10	= ₹	20,000
С	1,200 kg × ₹ 5	= ₹	6,000
			<u>1,26,000</u>

Material Price variance (if calculated at the time of purchase)

- = Standard cost of actual material used Actual cost of actual material used
- = ₹1,26,000 ₹1,28,200 = ₹ 2,200 (A)

13.60

